HIGH-PERFORMANCE MACHINING, IN A COMPACT PACKAGE

The rigid and versatile FF5300 Flange Facer delivers high-torque performance to quickly face pipe and valve flanges as well as repair sealing and bearing surfaces efficiently and cost-effectively.



POWERFUL, PRECISE MACHINING PERFORMANCE

Heavy-duty machining arms provide rigid performance and reliable results, ensuring highquality cutting performance throughout the full range of the machine.

2.4 HP pneumatic motor provides more power and speed resulting in higher metal removal rates to get the job done fast.

ISO 9001:2015 certified manufacturing ensures all CLIMAX products are manufactured to the highest quality standards.

VERSATILITY

Interchangeable machining arms are quick and easy to replace allowing for work in confined spaces or unique environments without having to buy a completely new machine.

Extended machining range, from 5.7 - 40 inches (144.8 - 1016 mm) provides more flexibility - just one machine for a range of applications that typically requires two.

Variable axial and radial feed rate control allows operators to easily adjust and set the feed rate of the cutting tool for consistent performance.

Tool head and tool bit rotate 360°, which allows for machining and positioning at an angle. This provides flexibility to create a variety of cuts including chamfers, o-ring grooves, RTJ grooves, lens rings and other angled surfaces.

Cutting tools available upon request eliminates outsourcing. Tool holder accepts up to 0.5 inches (12.7 mm) square shank tooling for use with HSS or carbide.

Adjustable chucking system and quick-connect chuck feet allow for quick and easy setup.

Machining and counterweight arms can both be adjusted for the desired swing clearance and machining range. The counterweight can be adjusted easily to achieve near-perfect rotational balance. Extensive operating manual contains easy to follow tips and includes step-by-step setup instructions for flange facing operations.

SAFETY

Auto-feed system keeps operators hands safe from moving parts and keeps the job running smoothing.

Low-pressure safety interlock system prevents unintended re-starts after the loss of supplied air pressure.

E-stop for quick stops & controlled re-starts.

Modular components are lightweight, easyto-use, and easy-to-transport reducing the potential for worker fatigue, the number one source of accidents on many work sites. The FF5300 Flange Facer is 45% lighter than similar flange facers on the market today.

CE certified and available worldwide! All FF5300 Flange Facers are available for sale worldwide, including in the European Union and other locations where CE certification is required.





	FF5300 with 32 inch Machining Arm	FF5300 with 40 inch Machining Arm
	(5.7 - 32 inch cutting range)	(5.7 - 40 inch cutting range)
Machine Performance Ranges		
ID Mounting range	5.7 - 35.8 inches (144.8 - 909.3 mm)	5.7 - 35.8 inches (144.8 - 909.3 mm)
Facing diameter range	5.7 - 32 inches (144.8 - 812.8 mm)	5.7 - 40 inches (144.8 - 1016 mm)
Minimum Swing diameter	22.75 inches (577.9 mm)	26.25 inches (666.8 mm)
Radial tool slide travel (full length of machining arm)	21.2 inches (538.5 mm) max	
Axial tool head travel	4 inches (101.6 mm)	
Depth required inside bore for ID chuck - single plane	2.6 inches (66 mm)	
Radial adjustment stroke of chuck foot	1.8 inches (45.5 mm)	
Drive System		
Drive type	Pneumatic	
Worm gear reduction	10:1	
Machining arm speed range	6 - 40 RPM	
Power input requirements (Pneumatic (2.4 Hp, 1.8kW)	90 psi @ 71ft^3/min (620kPa @ 2.01m^3/min)	
Feed System		
Automatic radial and vertical feed	Automatic adjustable and revesrible	
Radial feed rate	0.002 - 0.032 inches/rev (0.05 - 0.81 mm/rev)	
Axial feed rate	0.005 - 0.040 inches/rev (0.13 - 1.02 mm/rev)	
Measurements		
ID machine weight, max approx	192 lbs (87 kg)	196.7 lbs (89.2 kg)
ID machine height with fittings (± for leveling)	14 ± 0.25 inches (355.6 ± 6.4 mm)	
ID crate dimensions (WxDxH)	48 x 26 x 15.5 inches (1219.2 x 660.4 x 393.7 mm)	

Internal Testing Performance Results

Test 1 Metal Removal	30 - 40 inch (762 - 1016 mm) Diameter HSS	25 - 32 inch (635 - 812.8 mm) Diameter Carbide	25-32 inch (635 - 812.8 mm) Diameter HSS
Depth of Cut	0.04 (1.016 mm)	0.020 (0.508 mm)	0.080 (2.032 mm)
RPM	10 RPM Pneumatic	16 RPM Pneumatic	12 RPM Pneumatic
Feed	0.012 in/rev (0.3 mm)	0.032 in/rev (0.812 mm)	0.024 in/rev (0.609mm)
Diameter of Cut	40 in (1016 mm)	32 in (812.8 mm)	32 in (812.8 mm)
Type of Tool	HSS (PN 91572)	Carbide (PN 91573)	HSS (PN 91572)
Finish	200	Phonographic	220 Ra
MRR	0.60 in^3/min (9.88 mm^3/min)	1.03 in^3/min (16.87 mm^3/min)	2.32 in^3/min (37.96 mm^3/min)
Test 2 Surface Finish	30 - 40 inch (762 - 1016 mm) Diameter Carbide	25 - 32 inch (635 - 812.8 mm) Diameter Carbide	25-32 inch (635 - 812.8 mm) Diameter HSS
Depth of Cut	0.015 (0.381 mm)	0.007 (0.177 mm)	0.015 (0.381 mm)
RPM	10 RPM Pneumatic	36 RPM Pneumatic	10 RPM Pneumatic
Feed	0.005 in/rev (0.127 mm)	0.003 in/rev (0.076 mm)	0.005 in/rev (0.127 mm)
Diameter of Cut	40 in (1016 mm)	32 in (812.8 mm)	32 in (812.8 mm)
		0 1 1 (DN 00540)	LCC (DN 01572)
Type of Tool	Carbide (PN 91573)	Carbide (PN 63543)	HSS (PN 91572)
Type of Tool Finish	Carbide (PN 91573) 180	63 Ra	160 Ra

Test Material: A36 Steel

All dimensions should be considered reference. Contact your CLIMAX Representative for precision dimensions. Specifications are subject to change without notice. There are no systems or components on this machine that are capable of producing hazardous EMC, UV or other radiation hazards. The machine does not use lasers nor does it create hazardous materials such as gasses or dust.

CLIMAX Portable	Machining	& Welding Systems	Web site:	climaxportable.com

Worldwide Phone: +1 503 538 2185 N. America Toll-Free: 1 800 333 8311 Fax: +1 503 538 7600 E-mail: Info@cpmt.com

CONFIGURATIONS

To order your FF5300 Flange Facer, simply select your cutting range you need and contact your CLIMAX sales representitive.

The FF5300 Flange Facers come standard with a machining arm assembly, ID mounting chucks, tool holder, metal shipping container, tool kit, counterweight arm, and operators manual.

FF5300 Flange Facer

	Cutting Range		
Part Number	5.7 - 32 inches (144.8 - 812.8 mm)	5.7 - 40 inches (144.8 - 1016 mm)	
90791	\checkmark		
90792		\checkmark	
91789*	\checkmark	\checkmark	

*comes with two machining arms

Accessories for use with the FF5300 Flange Facer

Machining arm assembly, cutting range*

5.7 - 32 (144.8 - 812.8 mm)

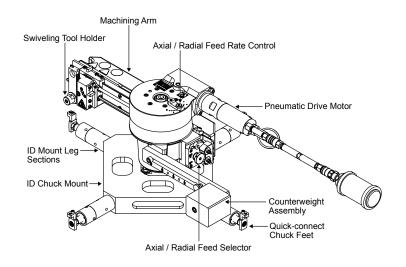
5.7 - 40 (144.8 - 1016 mm)



* Custom length machining arms available. Contact your sales representative for more information.

Alignment kit: Includes dial indicator & magnetic base	
Metric	83242
Imperial	83241

Tooling	Part Number
HSS Tooling	
RH roughing HSS tool bits 1/2 X 4.0 inches (12.7 x 101.6 mm)	91572
LH & RH pre-ground HSS tool bits 1/2 X 4.0 inches (12.7 x 101.6 mm)	25710
Carbide Tooling	
Carbide insert starter kit: Includes 3 holders (left, right, neutral). Recommended carbide inserts: (5 ea) PN 91573 & PN 63543	91578
Insert holder 40° LEAD 1/2 X 3 1/2 inch (12.7 x 88.9 mm) 80° diamond 3/8 inch (9.5 mm) IC	47667
Insert holder RH 1/2 X 3 1/2 (12.7 x 88.9 mm) 80° diamond 3/8 inch (9.5 mm) IC	52862
Insert holder LH 1/2 X 3-1/2 (12.7 x 88.9 mm) 80° diamond 3/8 inch (9.5 mm) IC	52863
Carbide insert replacement kit: Includes (5 ea) PN 91573 & (5) PN 63543	91588
Insert 80° diamond 3/8 inch (9.5 mm) IC 0.0079 inch (0.20 mm) nose radius KC5410	91573
Insert 80° diamond 3/8 inch (9.5 mm) IC 1/64 inch (0.40 mm) nose radius KC5010	63543



The Adjustable Leveling Feet Kit expedites leveling of the base machine without impacting the center position of the machine. An adjusting screw located within the leveling foot

moves each foot up or down for faster set-up and leveling adjustment. These feet are also quickconnect style so that they are easily installed in place of the standard FF5300 chuck feet.



Adjustable leveling feet kit:Includes four91590adjustable feet for bores 8 - 35.8 inches(203.2 - 909.3 mm)909.3 mm)

Surface finish comparator, 2 - 500 micro inches, 22 91591 samples, w/ case.

Spare parts kit: An assortment of recommended 91597 spare parts needed over the the next 2 years



Kit includes: tool bag (1), air motor repair kit (1), swivel ball contact (8), felt seal 5/16 hex shaft (2), jacking foot setup finger (2), swivel socket (1) and 1-5/8-8 external nut (2), 3/8-8 bronze leadscrew nut (1), 1.25 x 16 ID x 18.5 OD mm o-ring (8), 13/16 ID x .042 TH snap ring (2), 1/16 DIA x 7/16 SS pin dowel (2), 3/16 DIA, .394 2 - 5 lbs pushfit plunger ball (1), jacking screw long (2) and short (2), M10-1.5 x 10 mm SSS soft tipped brass screw (8), M12-1.75 x 30 mm HHCS CL 10.9 screw (8), M6-1.0 x 30 mm SHCS

captive 8 THD stainless screw (8), 1/2" sperical leveling washer (8), .375 ID x .812 OD x .032 thrust washer (2), and 18 x 19 mm open end 15 deg extra thin wrench (1).

The FF5300 Flange Facer is widely used by these industries:

- · Oil, Gas and Chemical
- Power Generation

Typical applications:

- Piping system flanges
 Valve flanges and bonnet flanges
- Vessel flanges
- Weld preps

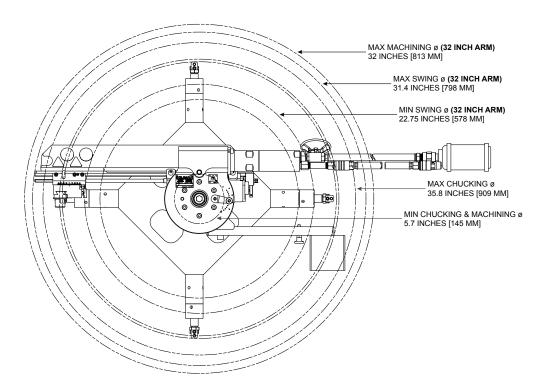
- · Heavy Equipment
- Ship building & repair
- Flange sealing grooves (O-ring and RTJ)
- Bearing mounting bases
- Counterbores, and slew ring

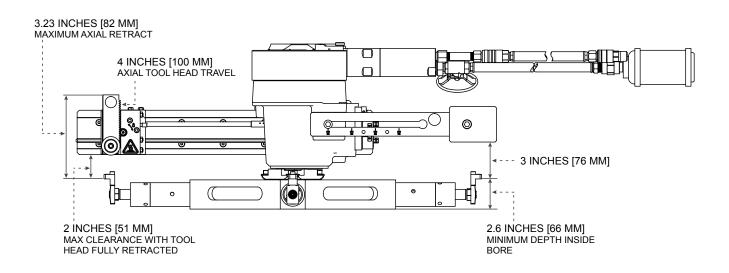
page 3

CLIMAX Portable Machining & Welding Systems Web site: climaxportable.com

OPERATIONAL DIMENSIONS

FF5300 with 32 inch Machining Arm 5.7 - 32 inch (144.8 - 812.8 mm) cutting range





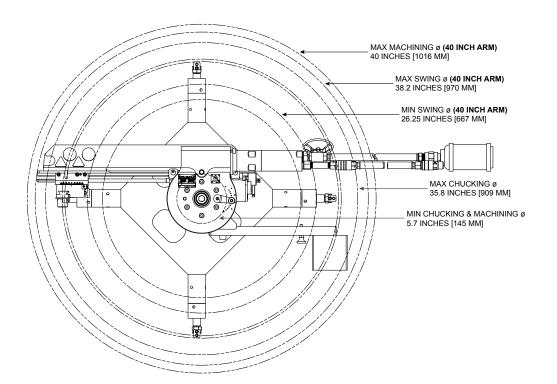
All dimensions should be considered reference. Contact your Climax Representative for precision dimensions. Specifications are subject to change without notice. There are no systems or components on this machine that are capable of producing hazardous EMC, UV or other radiation hazards. The machine does not use lasers nor does it create hazardous materials such as gasses or dust.

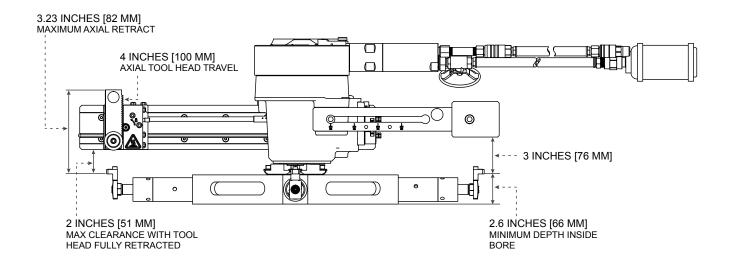
CLIMAX Portable Machining & Welding Systems Web site: climaxportable.com

page 4

OPERATIONAL DIMENSIONS

FF5300 with 40 inch Machining Arm 5.7 - 40 inch (144.8 - 1016 mm) cutting range





All dimensions should be considered reference. Contact your Climax Representative for precision dimensions. Specifications are subject to change without notice. There are no systems or components on this machine that are capable of producing hazardous EMC, UV or other radiation hazards. The machine does not use lasers nor does it create hazardous materials such as gasses or dust.

CLIMAX Portable Machining & Welding Systems Web site: climaxportable.com



Crate to Cut in 30 minutes

This model is so fast and easy to set up that an experienced operator can usually mount the machine into the flange bore, align it, and start cutting in less than 30 minutes.



Measure the bore diameter to determine chuck configuration.



Install counterweight and slide arm to desired location.





Assemble the ID chuck and install appropriate leg spacers.



Center and level the machine.



3

Set the machine onto the flange.



Install tool bit.





Install the machining arm and slide to desired location.



Connect to motor and go!



page 6

CLIMAX Portable Machining & Welding Systems Web site: climaxportable.com

Worldwide Phone: +1 503 538 2185 N. America Toll-Free: 1 800 333 8311 Fax: +1 503 538 7600 E-mail: Info@cpmt.com

CEM OPERATIONAL TRAINING



Backed by Over 50 Years of Experience

CLIMAX pioneered the concept of portable machine tools in 1964. Since that time, CLIMAX has grown to become the world's largest provider of innovative on-site machining solutions.

Professional, Experienced Instructors

All training programs are taught by experienced OEM CLIMAX trainers. Your instructor will provide valuable information on operator safety, tool set-up, mounting, and operation that will help you complete your on-site machining tasks quickly and to the highest quality standards.



Typical Courses Include:

- Operator safety
- ✓ Tool component review and setup
- ✓ Standard operational techniques
- Overview of cutting tools and recommend usage
- ✓ Maintenance procedures
- A certificate of achievement is-sued to each student immediately following course completion

Sign up today for training at one of our **seven** Global CLIMAX training centers.

- Portland, Oregon
- Houston, Texas
- Baton Rouge, Louisiana
- Cleveland, Ohio
- Manchester, United Kingdom
- Düren, Germany
- Dubai, United Arab Emirates



CLIMAX Portable Machining & Welding Systems Web site: climaxportable.com

CLIMAX GLOBAL LOCATIONS



Call CLIMAX for:

RENTALS

On selected models. With 20+ worldwide rental depot locations, you are never far away from CLIMAX.

OEM TRAINING

If you need training or on-site consultation, we're famous for it!

SPARES, REPAIR & MAINTENANCE

Call us for anything you need to keep your system running in top condition.

CUSTOM PROJECTS

Custom turn-key system design services from the most experienced engineers in the business!

Follow us on:



World Headquarters

CLIMAX | BORTECH | CALDER Factory Address: 2712 E. 2nd St, Newberg, Oregon 97132 Tel: +1 503 538 2185 Fax: +1 503 538 7600 Email: info@cpmt.com

Regional Office - Cleveland

H&S TOOL Factory Address: 715 Weber Dr., Wadsworth, Ohio 44281 Tel: +1 330 336 4550 Email: info@hstool.com

Asia Pacific

Address: 308 Tanglin Rd #02-01, Singapore 247974 Tel: +65 6801 0662 Fax: +65 6801 0699 Email: ClimaxAsia@cpmt.com

European Address: Am Langen Graben 8, 52353 Düren, Germany Tel: (+49) (0) 2421 9177 0 Fax: (+49) (0) 2421 9177 29 Email: ClimaxEurope@cpmt.com

Copyright © 2024 CLIMAX Portable Machining & Welding Systems. All Rights Reserved. CLIMAX has taken reasonable measures to ensure the accuracy of the information contained in this document. However, CLIMAX makes no warranties or representations with respect to the information contained herein; and CLIMAX shall not be held liable for damages resulting from any errors or omissions herein, or from the use of the information contained in this document.



Address: Warehouse #5, Plot: 369 272, Um Seguim Road. Dubai, UAE Tel: +971 4 321 0328 Email: ClimaxUAE@cpmt.com

United Kingdom

Address: Unit 7 Castlehill Industrial Estate, Bredbury Industrial Park, Horsfield Way, Stockport SK6 2SU Tel: +44 (0) 161 406 1720 Email: ClimaxUK@cpmt.com

