
Variable bed lengths and milling heads offer enhanced versatility.



High-Quality, Powerful Design

- Precision machined dovetail ways and adjustable gibs provide smooth accurate travel.
- All gears and drives are permanently lubricated and sealed to allow operation in any position.
- Hydraulic, pneumatic, and electric motors are available to provide power for milling spindle.
- Feed options include manual, electric, and pneumatic.
- Optional HSK spindle.

Versatile

- Two different milling head options are available; the ¾-inch Weldon shank spindle, and the flexible HSK 40A spindle.
- 120V and 230V electric feed options are available in addition to manual feed for fine adjustment.
- The electric feed option provides infinitely variable rates from 0 to 20 IPM, with push-button rapid traverse.

• Forward, neutral and reverse modes are controlled by a simple shift lever.

Rigid and Durable

• Compact yet rigid design for hard to reach and limited clearance applications.

Flexible

- Cross slide allows mounting of milling spindle on either side of the bed.
- An extended ram may be used in conjunction with the more powerful and versatile HSK spindle.
- The optional HSK milling head swivel plate accessory allows 360° range of spindle angles
- Optional sub-plates are available for extra bed rigidity and installation versatility.

Quick and Easy Setup

 The PM4200 3-axis portable milling machine provides precise and versatile on the job milling capabilities. It is designed to be attached either to the work piece or to a support structure beside it. • Beds are available in 20, 49 and 78 inch (508, 1244.6 and 1981.2 mm) travel.

Applications Include:

- The PM4200 is commonly used for milling large cumbersome parts.
- Many customers utilize the PM4200 machines for welding and re-machining worn components on production machinery, such as stamping presses.
- Long motor mount slots are easily machined, often without dismantling since the mill can be mounted right on the workpiece.
- Motor mounts and pump bases are easily machined, especially in tight locations.





	US	Metric
Bed Length	29, 58 or 87 inches	736.6, 1473.2 or 2209.8 mm
Bed Travel (X Travel)	20, 49 or 78 inches	508.0, 1244.6 or 1981.2 mm
Cross Slide Travel (Y-Axis)	8 inches (Weldon) 12 inches (HSK)	203.2 mm 304.8 mm
Spindle Reach from edge of bed	8.85 inches (Weldon) 12 inches (HSK)	224.8 mm 304.8 mm
Tool Head Vertical Travel	3 inches (Weldon) 4 inches (HSK)	76.2 mm 101.6 mm
No Load Spindle Speed		
Weldon Electric	230 - 525 RPM	
Weldon Hydraulic	282 - 696 RPM	
Weldon Pneumatic	Up to 510 RPM	
HSK Electric	Up to 800 RPM	
HSK Hydraulic	369 - 1006 RPM	
HSK Pneumatic	Up to 1100 RPM	
Spindle Size	0.75 inch (Weldon) 40A (HSK)	19.1 mm
Milling Head Gearbox Ratio	 2.15:1 (Weldon Spindle) 6.25:1 (HSK Spindle) Electric 1:1 (HSK Spindle) Hydraulic 1:1 (HSK Spindle) Pneumatic 	
SPINDLE POWER		
3/4" Weldon Shank		
Electric 20V or 230V	1 HP	0.75 kW
Hydraulic Motor Assemblies 65263 (0.79 in ³ (13 cm ³) J SERIES 65094 (1.21 in ³ (19.8 cm ³) J SERIES) 65095 (1.93 in ³ (31.6 cm ³) J SERIES) Pneumatic *	4.8 HP 124 - 630 RPM 85 - 425 RPM 50 - 253 RPM 1.55 HP	3.6 kW 1.15 kW
HSK Spindle		
Electric 120V Electric 230V	2.37 HP (1.8 kW) 120V 15A (motor s 2.37 HP (1.8 kW) 230V 7.5A (motor s	
Hydraulic Motor Assemblies 65263 (0.79 in ³ (13 cm ³) J SERIES 65094 (1.21 in ³ (19.8 cm ³) J SERIES) 65095 (1.93 in ³ (31.6 cm ³) J SERIES) Pneumatic Motor Assemblies	4.8 HP 124 - 630 RPM 85 - 425 RPM 50 - 253 RPM	3.6 kW
68455 Pneumatic Right Angle *	1.55 HP	1.15 kW
68584 Pneumatic Direct Drive * * Air motor requires 32 FT ³ /min (0.9m ³ /min) at	1.35 HP 90 PSI	1.01 kW 550 kPa

All dimensions should be considered reference. Contact your CLIMAX Representative for precision dimensions. Specifications are subject to change without notice. There are no systems or components on this machine that are capable of producing hazardous EMC, UV or other radiation hazards. The machine does not use lasers nor does it create hazardous materials such as gasses or dust.



Available Standard Options


Bed Lengths 29, 58, or 87 inches (736.6, 1473.2 or 2209.8 mm) Rams Weldon Top Slide HSK Extended Ram Blank Tool Post **Spindles** Weldon ³/₄-inch Spindle HSK 40A Spindle

Spindle drive available in electric, hydraulic and pneumatic versions.

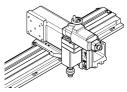
Basic configuration includes:

- Bed
- Top slide (inch or metric)
- · Gearbox
- Spindle & guill assembly (inch or metric)
- · Vertical adjustment leadscrew (inch or metric)
- · Cross slide
- Leadscrew
- · Feed assembly (manual, pneumatic, or electric)
- · Spindle motor (electric, pneumatic, or hydraulic)

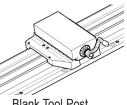
Dimensions



Weldon Top Slide



HSK Extended Ram



Blank Tool Post

Overall Length		US	Metric
		bed length + 8.8 inches	bed length + 223.5 mm
Overall Width	Weldon	13.22 - 20.22 inches	335.8 - 513.6 mm
	HSK	28.5 inches	723.9 mm
Overall Height w	ith electric motor		
	Weldon	13.6 - 16.6 inches	345.4 - 421.6 mm
	HSK	17.6 - 21.6 inches	447.0 - 548.6 mm

Weight (without motor)

Bed lengths	US	Metric
29 inch (736.6 mm) Weldon	332 lb	151 kg
29 inch (736.6 mm) HSK 40A	381 lb	173 kg
58 inch (1573.2 mm) Weldon	544 lb	248 kg
58 inch (1573.2 mm) HSK 40A	593 lb	270 kg
87 inch (2209.8 mm) Weldon	710 lb	323 kg
87 inch (2209.8 mm) HSK 40A	759 lb	345 kg

All dimensions should be considered reference. Contact your CLIMAX Representative for precision dimensions. Specifications are subject to change without notice. There are no systems or components on this machine that are capable of producing hazardous EMC, UV or other radiation hazards. The machine does not use lasers nor does it create hazardous materials such as gasses or dust.



1 2 3 4 5 6 7 8 9 10 To 9	nfigure your PM4200: Select a Base Unit Select Shipping Containers Select Main Bed Feed Control Select a Topslide, Spindle Drive or Extended Ram Assembly Select HSK Milling Head Assembly Select Tooling Select Collets Select Collets Select HPU Select HPU Select HOE, Pendant, and Cable Assemblies (2-Axis) generate the correct part number for the machine, simply circle the part n ded in each step, and contact your CLIMAX representative. Base Unit (w/o Leadscrew)	umber	6
	(Includes bed assembly, tool kit, and operating manual)		
	20 Inches (508 mm) of travel, 29 inch (736.6 mm) bed	65206	
	49 Inches (1244.6 mm) of travel, 58 inch (1473.2 mm) bed	65207	
	78 Inches (1981.2 mm) of travel, 87 inch (2209.8 mm) bed	65208	
2	Shipping Containers		
	Wood Crate for 20 Inch (508.0 mm) Travel Bed	65084	
	Metal Container for 20 Inch (508.0 mm) Travel Bed	65403	
	Wood Crate for 49 Inch (1244.6 mm) Travel Bed	65085	7
	Metal Container for 49 Inch (1244.6 mm) Travel Bed	65404	
	Wood Crate for 78 Inch (1981.2 mm) Travel Bed	69211	
	Metal Container for 78 Inch (1981.2 mm) Travel Bed	65405	
3	Main Bed Feed Control		
	20 Inch (508.0 mm) Travel Bed w/Leadscrew		8
	120V Feed Assembly	72057	
	230V Feed Assembly Manual Feed Assembly	65359 65305	
	Pneumatic Feed Assembly	65309	
	49 Inch (1244.6 mm) Travel Bed w/Leadscrew	00009	
	120V Feed Assembly	72058	
	230V Feed Assembly	65360	
	Manual Feed Assembly	65306	
	Pneumatic Feed Assembly	65310	
	78 Inch (1981.2 mm) Travel Bed w/Leadscrew		
	120V Feed Assembly	72059	
	230V Feed Assembly	65361	
	Manual Feed Assembly	65307	
	Pneumatic Feed Assembly	65311	
4	Topslide, Spindle Drive or Extended Ram Assembly		
	Electric		г.
	120V Weldon Shank Topslide Assembly - INCH	103895	E
	120V Weldon Shank Topslide Assembly - METRIC	103896	Hy
	230V Weldon Shank Topslide Assembly - INCH	103897	
	230V Weldon Shank Topslide Assembly - METRIC	103898	
	Hydraulic Weldon Shank Topslide Assembly - INCH	65221	
	Weldon Shank Topslide Assembly - METRIC	65222	
	Pneumatic	••	
	Weldon Shank Topslide Assembly - INCH	65223	
	Weldon Shank Topslide Assembly - METRIC	65224	
	Extended RAM Assembly (Only for HSK Milling Head)		
	Extended RAM Assembly 12 inch (304.8 mm) Travel	71970	
	Tool Post Blank		
F	Tool Post Blank Slide Assembly	38167	
5	HSK Milling Head Assembly		
	(Only for Extended RAM Assembly) 120V Electric HSK 40A Milling Head Assembly (w/motor)	64667	
	20 V LOUTO TON TON WINNING FICAU ASSETTION (WINDLOI)	0-007	

5	230V Electric HSK 40A Milling Head Assembly (w/motor) Hydraulic HSK 40A Milling Head Assembly Pneumatic HSK 40A Milling Head Assembly - Right Angle Pneumatic HSK 40A Milling Head Assembly - Direct Drive	66342 65262 68455 68584
D	Tooling HSK Taper	
	HSK 40A Taper 3 Inch (76.2 mm) Face Mill w/inserts	64984
	HSK 40A Taper Collet Holder ER-32, 0.08 - 0.81 Inch (2.0 - 20.6 mm)	64985
	Square Carbide Inserts 0.528 inch	47229
	Weldon Shank Inch	
	Weldon Shank Face Mill Kit 2 x ¾ Inch	39634
	Weldon Shank Fly Cutter 2-½ inch Dia. Head x ¾ Inch (Tooling not included)	20713
	Carbide Inserts SEHW1204AFN KC725M (This will only work with PN 39634)	39631
	Weldon Shank Metric	
	Weldon Shank Face Mill 2 X 20 mm	43985
	Weldon Shank Fly Cutter 2-1⁄4 Inch (57.2 mm) Dia. Head x 20 mm (Tooling not included)	31625
	Carbide Inserts SEKT1404AEENGP2 KC725M	66356
7	Collets (For HSK only)	
	Collet ER-32, ¾ - INCH	64986
	Collet ER-32, 20 mm - METRIC	66344
	Collet Set ER-32, 1/8, 13/16, 1/16 Inch Increments - INCH	66345
	Collet Set ER-32, 3 - 20 mm, 1 mm Increments - METRIC	66346
•	Ibeduselle Meteorie Orientle	

8 Hydraulic Motor for Spindle

Milling		otor cement	Max Spindle Speed		Hydraulic Motor PN		
Head Assembly	in ³	cm ³	@ 50 Hz Mains Power	@ 60 Hz Mains Power	60 Series	ISO 16028	
	121	19.8			65094	79701	
HSK	1.93	31.6			65095	79699	
	3	49.2			65096	83936	
	0.79	12.9			65263	79702	
Weldon	121	19.8			65094	79701	
	1.93	31.6			65095	79669	

Expand the capabilities of your PM4200 with the following Accessories:

Hydraulic Power Unit - 4 Function, 10 HP HPU

Cordset/hose length		Quick Co	P/N		
Feet	Meters	ers 60 Series QD ISO 16028 CE			
20	6	~		5528	
50	15	~		5151	
100	30	~	\checkmark		
20	6		\checkmark	93894	
50	15		\checkmark	9401	
100	30		✓	9401 [,]	

CLIMAX Portable Machining & Welding Systems, An S.F.E. GROUP Brand Website: climaxportable.com | sfe-brands.com

Phone: +1 (503) 538-2185 N. America Toll-Free: 1 (800) 333-8311 Fax: +1 (503) 538-7600 E-mail: Info@sfe-brands.com

COPERATIONAL DIMENSIONS

Cordset/ho	ose length	Quick Co	nnect Style	P/N	
Feet	Meters	60 Series QD	ISO 16028 CE		
20	6	~		55279	
50	15	~		55856	
100	30	~		80909	
20	6		\checkmark	93927	
50	15		\checkmark	94012	
100	30		\checkmark	94013	
4 Function, 4	4 Function, 460 Volts				
Cordset/ho	ose length	Quick Co	nnect Style	P/N	
Cordset/ho Feet	ose length Meters	Quick Co 60 Series QD	-	P/N	
	-		-	P/N 51130	
Feet	Meters	60 Series QD	-		
Feet 20	Meters 6	60 Series QD ✓	-	51130	
Feet 20 50	Meters 6 15	60 Series QD ✓ ✓	-	51130 55645	
Feet 20 50 100	Meters 6 15 30	60 Series QD ✓ ✓	ISO 16028 CE	51130 55645 56658	
Feet 20 50 100 20	Meters 6 15 30 6	60 Series QD ✓ ✓	ISO 16028 CE	51130 55645 56658 94015	

Cordset/ho	Cordset/hose length		Quick Connect Style	
Feet	Meters	60 Series QD ISO 16028 CE		
20	6	\checkmark		51133
50	15	~		51138
100	30	~		81396
20	6		\checkmark	94018
50	15		\checkmark	94019
100	30		\checkmark	94020

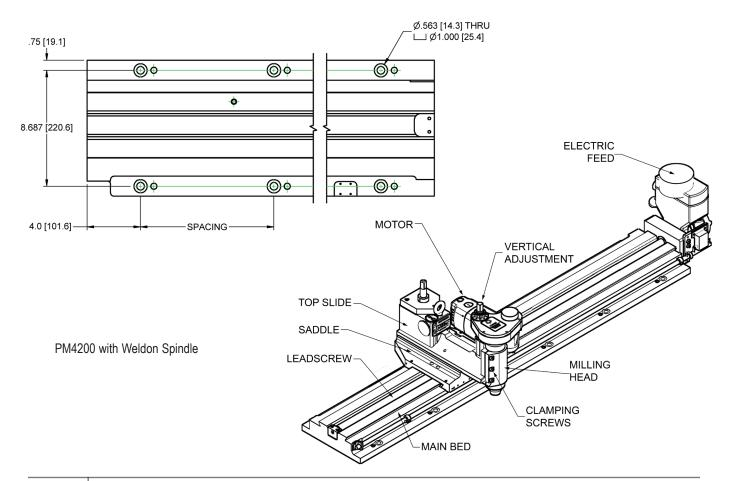
 20 inches (508 mm) of travel, 29 inch (736.6 mm) Bed Sub-Plates
 39659

 49 inches (1244.6 mm) of travel, 58 inch (1473.2 mm) Bed Sub-Plates
 39795

 78 inches (1981.2 mm) of travel, 87 inch (2209.8 mm) Bed Sub-Plates
 39793

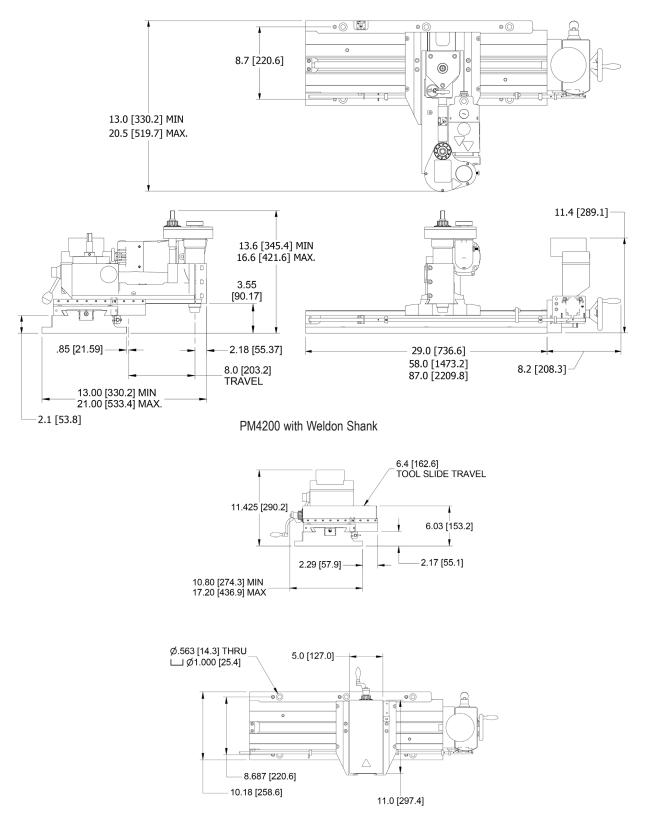
 Milling Head Swivel Plate Assembly (for HSK only)
 66217

	Bed Length		Mounting	Spa	cing
Model	Inch	MM	holes	Inch	MM
PM4200-20	29	736.6	6	10	254
PM4200-49	58	1473.2	12	10	254
PM4200-78	87	2209.8	18	10	254



CLIMAX Portable Machining & Welding Systems, An S.F.E. GROUP Brand Website: climaxportable.com | sfe-brands.com

OPERATIONAL DIMENSIONS

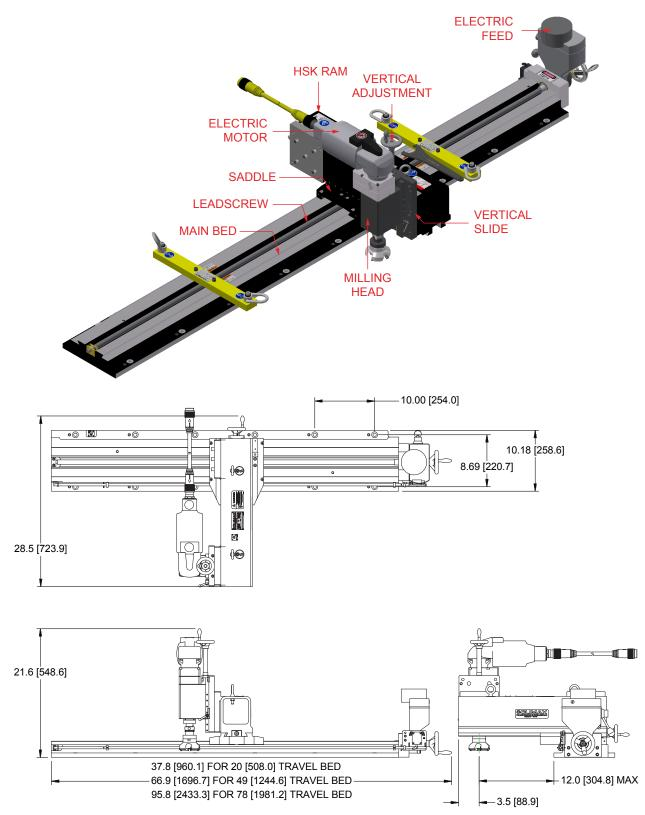


Blank Tool Post

CLIMAX Portable Machining & Welding Systems, An S.F.E. GROUP Brand Website: climaxportable.com | sfe-brands.com

page 6

OPERATIONAL DIMENSIONS



PM4200 W/ 12 INCH (304.8 MM) TRAVEL RAM FOR HSK SPINDLE

CLIMAX Portable Machining & Welding Systems, An S.F.E. GROUP Brand Website: climaxportable.com | sfe-brands.com

Backed by 60 Years of Experience

CLIMAX pioneered the concept of portable machine tools in 1964. Since that time, CLIMAX has grown to become the world's largest provider of innovative on-site machining solutions.

Professional, Experienced Instructors

All training programs are taught by experienced OEM CLIMAX trainers. Your instructor will provide valuable information on operator safety, tool set-up, mounting, and operation that will help you complete your on-site machining tasks quickly and to the highest quality standards.

Sign up today for training at one of our eight Global CLIMAX training centers.

- · Portland, Oregon
- Manchester, United Kingdom
- · Houston, Texas
- Düren, GermanyDubai, United Arab Emirates
- Baton Rouge, LouisianaCleveland, Ohio
- Dammam, Saudi Arabia

Call CLIMAX for:

RENTALS

On selected models. With 20+ worldwide rental depot locations, you are never far away from CLIMAX.

OEM TRAINING

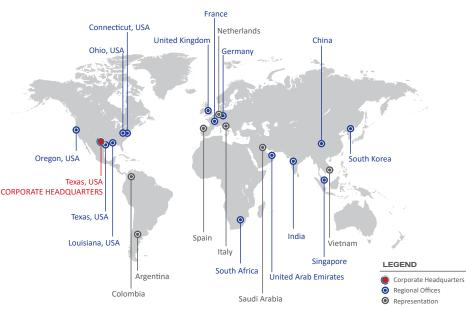
If you need training or on-site consultation, we're famous for it!

SPARES, REPAIR & MAINTENANCE

Call us for anything you need to keep your system running in top condition.

CUSTOM PROJECTS

Custom turn-key system design services from the most experienced engineers in the business!



Follow us on:

CORPORATE HEADQUARTERS

f in O

Address: 4433 South Drive, Houston, Texas 77053, USA Tel: +1 (713) 747 8502 Email: sales@sfe-brands.com

AMERICAS HEADQUARTERS

Address: 2712 E. 2nd St, Newberg, Oregon 97132, USA Tel: +1 503 538 2185 Email: info@sfe-brands.com

INTERNATIONAL HEADQUARTERS

Address: 330B Route de Portes Les Valence, Zl les Bosses 26800 Etoile-sur-Rhône, France Tel: + 33 (0) 475 575 070 Email: sales-int@sfe-brands.com

Copyright © 2024 S.F.E. GROUP All Rights Reserved. S.F.E. GROUP has taken reasonable measures to ensure the accuracy of the information contained in this document. However, S.F.E. GROUP makes no warranties or representations with respect to the information contained herein; and S.F.E. GROUP shall not be held liable for damages resulting from any errors or omissions herein, or from the use of the information contained in this document.



ESTABLISHED GLOBAL PRESENCE

PECIALIZED FABRICATION FOUIPMENT

