
Compact, rugged lathe for on-site re-turning of small shafts or journals

A compact, rugged portable lathe for on-site re-turning of small shafts or journals, the PL2000 Portable Lathe mounts on the end of the shaft.

Compact, powerful, precise.

- The 0.6 Hp (0.45 kW) electric motor and 5.5:1 gear reduction provides plenty of torque. A 1.22 Hp (0.91 kW) pneumatic motor is also available.
- Tool reach up to 12.5 inches (317.5 mm) from end of shaft.
- Criterion style tool head provides accurate depth adjustments in 0.001 inch (0.0254 mm) increments.
- Turns shafts from 1.5 9.0 inches (38.1 228.6 mm) in diameter. This compact machine is able to work within a 14 inch (355.6 mm) diameter swing clearance at the end of the shaft.
- Automatic axial feed is infinitely variable from 0 - 0.35 inches/rev. (0 - 8.89 mm/ rev.)
- Adjustable tool head and round tool bits allow quick tool positioning for accurate turning.



Quick and easy setup

- Mounts on the end of the shaft. Simply remove the gear or bearing to expose the end of the shaft.
- The PL2000 can be set up by an experienced operator in less than an hour. Drill and tap four mounting holes on the end of the shaft to attach the mounting flange. (Shafts less than 3.75 inches (95.3 mm) in diameter only need one hole drilled and tapped for the single bolt mounting adapter.) The body of the machine is attached, centered, and aligned in a few minutes.



| | US | Metric | |
|---|------------------------|---|--|
| Machine Performance Ranges | | | |
| Turning Reach | 12.5 inches | 317.5 mm | |
| Shaft dia. maximum | | | |
| without optional spacer/counterweight assembly | 5.0 inches | 127.0 mm | |
| with the optional spacer/counterweight assembly | 9.0 inches | 228.6 mm | |
| Shaft dia. minimum | | | |
| without optional spacer/counterweight assembly | 1.5 inches | 38.1 mm | |
| Shaft dia. minimum | 5.0 inches 127.0 mm | | |
| with the optional spacer/counterweight assembly | | | |
| Feed rate, automatic (infinitely variable) | 0 - 0.035 inches/rev. | 0 - 0.89 mm/rev | |
| Cutter modified | 1/2 inch (12.7 mm) HSS | 1/2 inch (12.7 mm) HSS round lathe tool bit | |
| | | | |

Power Options

Power, electric

120V, 60 Hz or 230V, 50Hz 0.66 Hp 0.49 kW

Torque: 40 ft-lbs (53.7 N•m) at 78 rpm bar speed. Bar speed: 52 - 104 rpm max.

Motor Speed: 330 - 700 rpm no load, 0 - 420 rpm full load. Variable speed control with 5 detent positions.

Power, pneumatic 1.22 Hp 0.91 kW

(non-reversing, Hp rated at 200 rpm). Torque: 95 ft-lbs (127.6 N·m) at 55 rpm bar speed. Bar speed: 0 - 96 rpm max.

Motor speed: 375 rpm no load, 200 rpm full load. Infinitely variable speed control with needle valve.

Air flow required: 90 psi @ 30 ft3/min (620 kPa @ 0.85 m3/min).

Measures

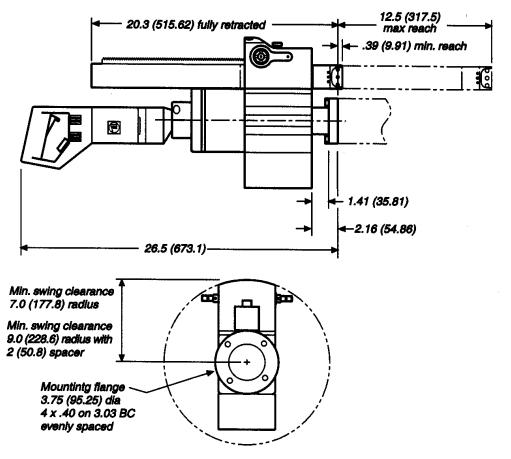
| Overall length, electric bar fully retracted bar fully extended | 27.0 inches 39.0 inches | 685.8 mm 990.6 mm |
|---|------------------------------|--------------------------|
| Overall length, pneumatic bar fully retracted bar fully extended | 32.0 inches 44.5 inches | 812.8 mm 1130.3 mm |
| Overall height without optional spacer/counterweight assembly with optional spacer/counterweight assembly | 13.75 inches 17.75 inches | 349.3 mm 450.9 mm |
| Operating weight, electric motor without spacers or counterweights with spacers and counterweights | 99 lbs 116 lbs | 44.9 kg 52.6 kg |
| Operating weight, pneumatic motor without spacers or counterweights with spacers and counterweights | 94 lbs 111 lbs | 42.6 kg 52.3 kg |
| Shipping weight | 190 lbs | 86.2 kg |
| Shipping dimensions L x W x H | 26 x 19 x 15 inches | 660.4 x 482.6 x 381.0 mm |

All dimensions should be considered reference. Contact your Climax Representative for precision dimensions. Specifications are subject to change without notice. There are no systems or components on this machine that are capable of producing hazardous EMC, UV or other radiation hazards. The machine does not use lasers nor does it create hazardous materials such as gasses or dust.

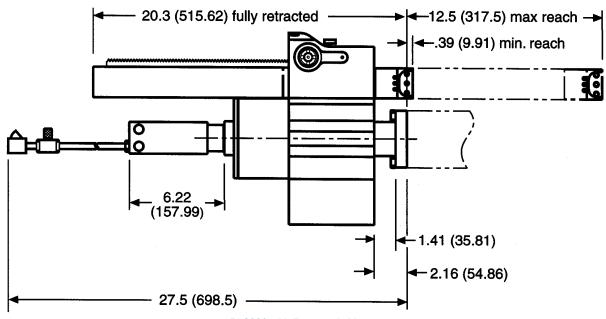


OPERATIONAL DIMENSIONS

Dimensions in Inch (mm)



PL2000 with Electric Motor



PL2000 with Pneumatic Motor

TOOL CONFIGURATIONS

Select your PL2000 in 5 easy steps.

- 1 Select a Machine Configuration
- 2 Select a Bolt Adapter
- 3 Select a Dial Indicator Assembly
- 4 Select a Spacer Assembly
- 5 Select a Tooling Pack

To configure the lathe you require, select the option you need in each step, then contact your Climax representative.

1 Machine Configuration

PL2000 Portable Lathe, Electric 120 V, 60 Hz

31591

Standard PL2000 complete with 0.6 Hp (0.45 kW) electric motor, instruction manual, and tool kit. Shipped in wooden crate. Net weight 99 lb (44.9 kg).

PL2000 Portable Lathe, Electric 230 V, 50 Hz

31593

As above, with 230 V, 50 Hz Motor.

PL2000 Portable Lathe, Pneumatic

31584

Standard PL2000 complete with 1.22 hp (.91 kW) pneumatic motor, instruction manual, tool kit and pneumatic conditioning unit. Shipped in wooden crate. Net weight 94 lb (42.7 kg).

PL2000 Portable Lathe, Pneumatic, CE Compliant

31584CE

As above with CE approved pneumatic connection package with emergency air shutoff valve assembly.



Single bolt mount adapter

30572

Allows attachment of the PL2000 to the end of the shaft with one bolt. Recommended for shafts under 3.75 inches (95.3 mm) in diameter.



Dial Indicator Assembly

30407

Attaches to tool head for accurately aligning the machine.

4 Spacer Assembly

Spacer assembly

31590

Spacer and counterweight assembly.

Allows the PL2000 to turn 5.0 - 9.0 inches (127.0 - 228.6 mm) diameter shafts. Includes all mounting hardware.

5 Tooling Pack

Tooling Pack (not shown)

37810

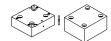
One $\frac{1}{2}$ inch x 3.0 inch (12.7 mm x 76.2 mm) grooving/plunging tool bit, and one HSS $\frac{1}{2}$ inch x 3.0 inch (12.7 mm x 76.2 mm) finishing tool bit in storage case.

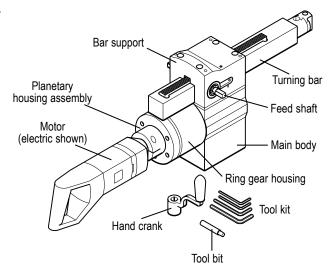












Training at the Global Learning Center

Climax has been teaching the fundamentals and fine points of portable machine tool operation for practically as long as we've been inventing and building the tools.

At the Climax Global Learning Center situated in our corporate headquarters near Portland, Oregon, we provide training for machine tool operators on portable machine tool safety, and machine setup and operation. Trainees also receive technical tips and tools to improve operational efficiencies, with the vast majority of every program devoted to hands-on activities and skill development.



The Climax instructional team includes specialists in shipbuilding, power generation, civil engineering, bridge re-building, petrochemical and other industries.

Whether it's a regularly scheduled course at the Global Learning Center, or custom curriculum conducted at your facility, your machinists will benefit from courses developed by some of the most respected authorities in the business.

Call us today to register for a regularly scheduled class, or talk to us about how we can customize a training program for your specialized application.



CLIMAX GLOBAL LOCATIONS



Call Climax for:

On-site Training

Need some refresher courses in setting up and operating your Climax machine tool?

Special Projects

Climax has been solving complicated on-site machining and welding problems for our customers since 1964.

Rentals

With 14 worldwide rental depot locations, you are never far away from a Climax portable machine tool.

Connect with us:



World Headquarters

2712 E. Second Street Newberg, Oregon 97132 USA Worldwide Telephone: 1.503.538.2185 N. America Toll-Free: 1.800.333.8311

Fax: 1.503.538.7600 Email: info@cpmt.com

European Headquarters

Am Langen Graben 8 52353 Düren, Germany Telephone: (+49) (0) 2421.9177.0 Fax: (+49) (0) 2421.9177.29 Email: info@cpmt.de

Copyright © 2013 Climax Portable Machining & Welding Systems. All Rights Reserved. Climax has taken reasonable measures to ensure the accuracy of the information contained in this document. However, Climax makes no warranties or representations with respect to the information contained herein; and Climax shall not be held liable for damages resulting from any errors or omissions herein, or from the use of the information contained in this document.

